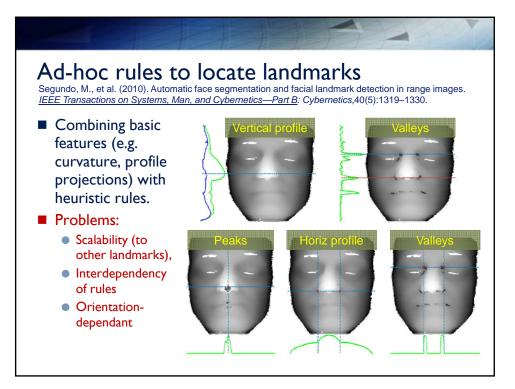
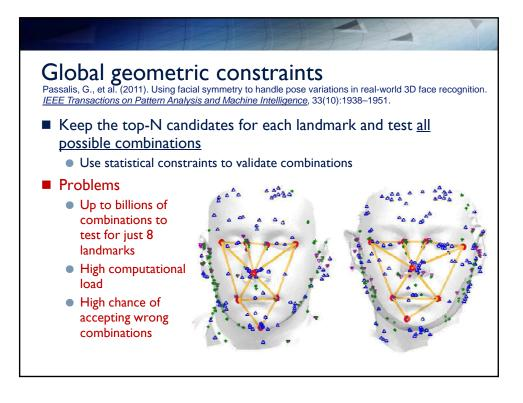
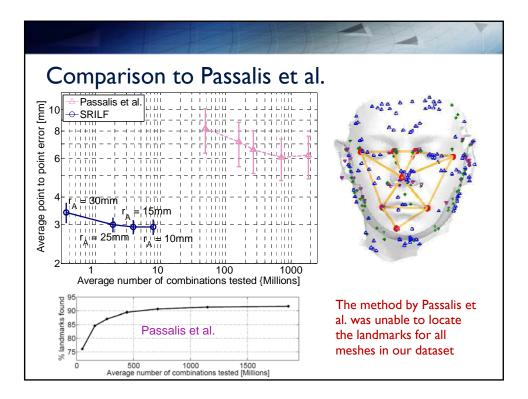
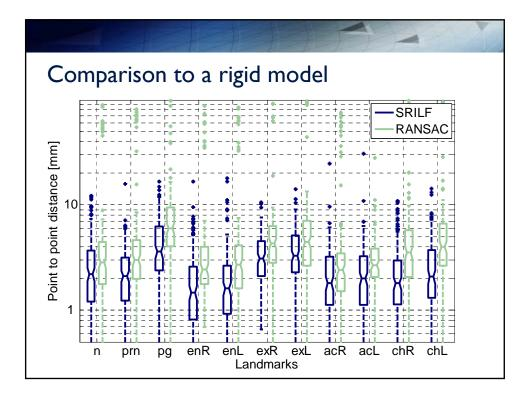


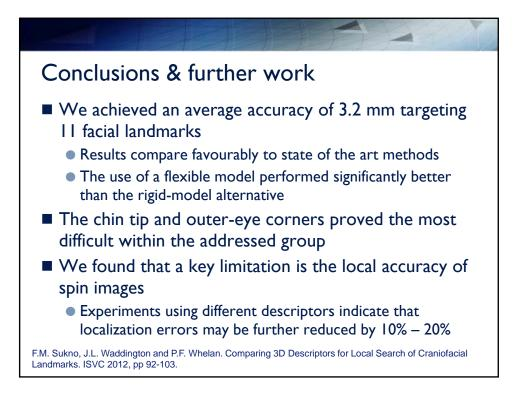
					F	1-		X
Results								
Landmark	n	prn	pg	en	ex	ac	$^{\rm ch}$	
Passalis et al.	n/a	2.89(*)	9.19(*)	3.42	6.98(*)	n/a	5.88(*)	
[14]		± 0.15	± 0.97	± 0.66	± 1.35		± 0.96	
Segundo et al.	n/a	2.63	n/a	5.64(*)	n/a	4.93(*)	n/a	
[4]		± 0.13		± 0.61		± 0.21		
SRILF	3.08	2.43	4.52	2.26	3.67	2.45	2.69	
	± 0.22	± 0.15	± 0.25	± 0.20	± 0.18	± 0.22	± 0.19	
 Dataset of healthy volunteers (144 facial scans) 6-fold cross validation 11 facial landmarks Mean +/- standard error [mm] Significantly lower errors than the alternative methods compared 								P
					The radius of the spheres equals the average localization error			













9